Outdoor 802.11ac Wave 2 4x4:4 Wi-Fi Access Point



DATA SHEET



BENEFITS

GREAT OUTDOOR WI-FI

Experience high performance outdoor Wave 2 Wi-Fi with IP-67 weather proofing and 2 gigabit Ethernet ports.

STUNNING WI-FI PERFORMANCE

Extends coverage with patented BeamFlex+[™] adaptive antenna technology while mitigating interference by utilizing over 4,000 directional antenna patterns.

MULTIPLE MANAGEMENT OPTIONS

Manage the T610 from the cloud, or with on-premises physical/virtual appliances.

AUTOMATE OPTIMAL THROUGHPUT

ChannelFly[™] dynamic channel technology uses machine learning to automatically find the least congested channels. You always get the highest throughput the band can support.

SERVE MORE DEVICES

Connect more devices simultaneously with four MU-MIMO spatial streams and concurrent dual-band 2.4/5GHz radios while enhancing non-Wave 2 device performance.

EXPANDED BACKHAUL

Pair two onboard 1GbE ports with link aggregation (LACP) to maximize throughput between the AP and wired switch.

EXPANDABLE CAPABILITIES

Augment AP capabilities through the onboard USB 2.0 port to support additional technologies.

MORE THAN WI-FI

Support services beyond Wi-Fi with <u>Ruckus loT Suite</u>, <u>Cloudpath</u> security and onboarding software, <u>SPoT</u> Wi-Fi locationing engine, and <u>SCI</u> network analytics.

In busy outdoor public venues, users and operators need fast, reliable connectivity. Whether it's smartphones running bandwidth-hungry voice and video applications, Internet of Things (IoT) sensors, or "Smart City" connected devices, crowded outdoor spaces demand high-performance Wi-Fi.

The Ruckus T610 delivers blazing-fast connectivity for medium-density outdoor deployments, with data rates up to 2.5Gbps—the highest available data rates for Wi-Fi clients. Patented Ruckus adaptive antenna technology improves signal quality for every connected device, everywhere. And the AP delivers all of this in an industrial-grade enclosure that can stand up to the rigors of the elements in practically any outdoor space.

The T610 is purpose-built for busy public venues such as outdoor campuses and hotspots, arenas, convention centers, and transportation hubs. It provides industrial-grade features such as secure image download and an IP67-compliant USB port, making it easy to deploy IoT applications for Smart Cities or large-scale video surveillance/monitoring systems. It's the perfect choice for medium-density deployments with standard Ethernet backhaul that require premium wireless performance.

The T610 802.11ac Wi-Fi AP incorporates patented technologies found only in the Ruckus Wi-Fi portfolio.

- Extended coverage with patented BeamFlex+ utilizing multi-directional antenna patterns.
- Improve throughput with ChannelFly, which dynamically finds less congested Wi-Fi channels to use.

Additionally, the T610 provides a full complement of next-generation 802.11ac features. 802.11ac Multi-User MIMO (MU-MIMO) support allows the AP to simultaneously transmit to multiple client devices, drastically improving airtime efficiency and overall throughput for all clients—even non-Wave 2 devices. SmartMesh™ wireless meshing technology accelerates time-to-deployment and eliminates the cost associated with running Ethernet cabling between multiple access points in the network.

Whether you're deploying ten or ten thousand APs, the T610 is also easy to manage through Ruckus' appliance, virtual and cloud management options.

ACCESS POINT ANTENNA PATTERN

Ruckus' BeamFlex+ adaptive antennas allow the T610 AP to dynamically choose among a host of antenna patterns (over 4,000 possible combinations) in real-time to establish the best possible connection with every device. This leads to:

- Better Wi-Fi coverage
- Reduced RF interference

Traditional omni-directional antennas, found in generic access points, oversaturate the environment by needlessly radiating RF signals in all directions. In contrast, the Ruckus BeamFlex+ adaptive antenna directs the radio signals perdevice on a packet-by-packet basis to optimize Wi-Fi coverage and capacity in real-time to support high device density environments. BeamFlex+ operates without the need for device feedback and hence can benefit even devices using legacy standards

Figure 1. Example of BeamFlex+ pattern

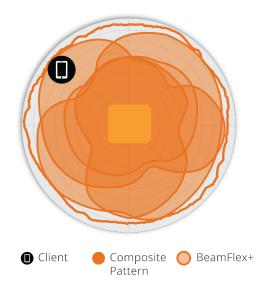


Figure 2. T610o 2.4GHz Azimuth Antenna Patterns



Figure 3. T610o 5GHz Azimuth Antenna Patterns



Figure 4. T610o 2.4GHz Elevation Antenna Patterns

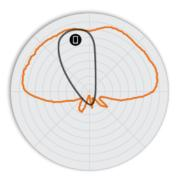
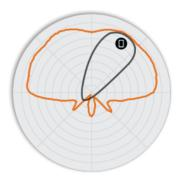


Figure 5. T610o 5GHz Elevation Antenna Patterns



Note: The outer trace represents the composite RF footprint of all possible BeamFlex+ antenna patterns, while the inner trace represents one BeamFlex+ antenna pattern within the composite outer trace.

WI-FI			
Wi-Fi Standards	• IEEE 802.11a/b/g/n/ac Wave 2		
Supported Rates	 802.11ac: 6.5 to 1,733Mbps (MCS0 to MCS9, NSS = 1 to 4 for VHT20/40/80) 802.11n: 6.5Mbps to 600Mbps (MCS0 to MCS 31) 802.11a/g: 54, 48, 36, 24, 18, 12, 9, 6Mbps 802.11b: 11, 5.5, 2 and 1 Mbps 		
Supported Channels	• 2.4GHz: 1-13 • 5GHz: 36-64, 100-144, 149-165		
МІМО	4x4 SU-MIMO4x4 MU-MIMO		
Spatial Streams	4 SU-MIMO3 MU-MIMO		
Radio Chains and Streams	• 4x4:4		
Channelization	• 20, 40, 80MHz		
Security	WPA-PSK, WPA-TKIP, WPA2 AES, 802.11i, Dynamic PSK WIPS/WIDS		
Other Wi-Fi Features	WMM, Power Save, Tx Beamforming, LDPC, STBC, 802.11r/k/v Hotspot Hotspot 2.0 Captive Portal WISPr		

RF		
Antenna Type	BeamFlex+ adaptive antennas with polarization diversity Adaptive antenna that provides up to 4,000+ unique antenna patterns	
Antenna Gain (max)	Omni - Up to 3dBi Sector - Up to 8dBi	
Peak Transmit Power (aggregate across MIMO chains)	28dBm for both 2.4GHz & 5GHz	
BeamFlex+ SINR Transmit Power Gain*	• Up to 6 dB	
BeamFlex+ SINR Receive Power Gain*	• Up to 4 dB	
Minimum Receive Sensitivity ¹	• -104dBm	
Frequency Bands	 ISM (2.4-2.484GHz) U-NII-1 (5.15-5.25GHz) U-NII-2A (5.25-5.35GHz) U-NII-2C (5.47-5.725GHz) U-NII-3 (5.725-5.85GHz) 	

2.4GHZ RECEIVE SENSITIVITY			
НТ	20	HT40	
MCS0	MCS7	MCS0	MCS7
-97	-79	-94	-78

5GHZ RECEIVE SENSITIVITY					
VH.	VHT20		T40	VH.	T80
MCS0	MCS7	MCS0	MCS7	MCS0	MCS7
-96	-80	-94	-77	-91	-74

2.4GHZ TX POWER TARGET		
Rate	Pout (dBm)	
MCS0 HT20	20	
MCS7 HT20	17	
MCS0 HT40	22	
MCS7 HT40	19	

5GHZ TX POWER TARGET		
Rate	Pout (dBm)	
MCS0 VHT20	22	
MCS7 VHT20	19	
MCS0 VHT40, VHT80	22	
MCS7 VHT40, VHT80	19	

PERFORMANCE AND CAPACITY		
Peak PHY Rates	2.4GHz: 600Mbps5GHz: 1733Mbps	
Client Capacity	• Up to 512 clients per AP	
SSID	• Up to 31 per AP	

RUCKUS RADIO MANAGEMENT		
Antenna Optimization	BeamFlex+ Polarization Diversity with Maximal Ratio Combining (PD-MRC)	
Wi-Fi Channel Management	ChannelFly Background Scan Based	
Client Density Management	Adaptive Band BalancingClient Load BalancingAirtime FairnessAirtime-based WLAN Prioritization	
SmartCast Quality of Service	QoS-based schedulingDirected MulticastL2/L3/L4 ACLs	
Mobility	SmartRoam	
Diagnostic Tools	Spectrum Analysis SpeedFlex	

^{*} BeamFlex gains are statistical system level effects translated to enhanced SINR based on observations over time in real-world conditions with multiple APs and many clients.

1 Rx sensitivity varies by band, channel width and MCS rate.

NETWORKING			
Controller Platform Support	 SmartZone ZoneDirector Unleashed² Cloud Wi-Fi Standalone 		
Mesh	SmartMesh™ wireless meshing technology. Self- healing Mesh		
IP	• IPv4, IPv6		
VLAN	802.1Q (1 per BSSID or dynamic per use based on RADIUS) VLAN Pooling Port-based		
802.1x	Authenticator and Supplicant		
Tunnel	• L2TP, GRE, Soft-GRE		
Policy Management Tools	Application Recognition and ControlAccess Control ListsDevice FingerprintingRate Limiting		
IoT Capable	• Yes		

PHYSICAL INTERFACES	
Ethernet	• 2 x 1GbE ports, RJ-45 • LACP
USB	• 1 USB 2.0 port, Type A connector

PHYSICAL CHARACTERISTICS		
Physical Size	 31.7(L) x 24.1(W) x 9.5(H) cm 12.8(L) x 9.5(W) x 3.7(H) in 	
Weight	2.7kg (6lbs) without mounting hardware	
Ingress Protection	• IP-67	
Mounting	Wall Pole Mount	
Physical Security	Hidden latching mechanism Kensington lock T-bar Torx	
Operating Temperature	• -40°C (-40°F) to 65°C (149°F)	
Operating Humidity	Up to 95%, non-condensing	
Wind Survivability	• Up to 266 km/h (165mph)	

POWER ³			
Power Supply	Feature Limitation	Max Power Consumption	
802.3af	2.4GHz radio: 2x2, 18dBm per chain 5GHz radio: 4x4, 20dBm per chain 2nd Ethernet port & USB disabled	10.4W	
802.3at	2.4GHz radio: 4x4, 22dBm per chain 5GHz radio: 4x4, 20dBm per chain 2nd Ethernet port & USB enabled	25W	

CERTIFICATIONS AND COMPLIANCE		
Wi-Fi Alliance ⁴	 Wi-Fi CERTIFIED™ a, b, g, n, ac Passpoint®, Vantage 	
Standards Compliance ⁵	 EN 60950-1 Safety EN 60601-1-2 Medical EN 61000-4-2/3/5 Immunity EN 50121-1 Railway EMC EN 50121-4 Railway Immunity IEC 61373 Railway Shock & Vibration UL 2043 Plenum EN 62311 Human Safety/RF Exposure WEEE & RoHS ISTA 2A Transportation 	

SOFTWARE AND SERVICES	
Location Based Services	• SPoT
Network Analytics	SmartCell Insight (SCI)
Security and Policy	Cloudpath

ORDERING INFORMATION		
901-T610-XX00	• T610 802.11ac Outdoor Wireless Access Point, 4x4:4 Stream, Omnidirectional Beamflex+ coverage, 2.4GHz and 5GHz concurrent dual band, Dual 10/100/1000 Ethernet ports, POE in, IP-67 Outdoor enclosure, -40°C to 65°C Operating Temperature. Includes standard 1-year warranty. Mounting kit sold as separate accessory (902-0125-0000). For box contents, see Shipping Container Contents.	
901-T610-XX51	• T610s 802.11ac Outdoor Wireless Access Point, 4x4:4 Stream, 120 degree sector Beamflex+ coverage, 2.4GHz and 5GHz concurrent dual band, Dual 10/100/1000 Ethernet ports, POE in, IP-67 Outdoor enclosure, -40°C to 65°C Operating Temperature. Includes standard 1-year warranty. Mounting kit sold as separate accessory (902-0125-0000). For box contents, see Shipping Container Contents.	

See Ruckus price list for country-specific ordering information. Warranty: Sold with a limited 1-year warranty. For details see: http://support.ruckuswireless.com/warranty.

Refer to Unleashed datasheets for SKU ordering information.
 Max power varies by country setting, band, and MCS rate.
 For complete list of WFA certifications, please see Wi-Fi Alliance website.
 For current certification status, please see price list.

Outdoor 802.11ac Wave 2 4x4:4 Wi-Fi Access Point

OPTIONAL ACCESSORIES	
902-0125-0000	Secure articulating mounting bracket
902-0127-0000	Extended cap to accommodate up to 6 cm long USB dongle
902-0183-0000	Spare Weatherizing Cable Gland with 1 hole
902-0162-XXYY	• PoE injector (24W) (Sold in quantities of 1, 10 or 100)

PLEASE NOTE: When ordering Outdoor APs, you must specify the destination region by indicating -US, -WW, or -Z2 instead of XX. When ordering PoE injectors or power supplies, you must specify the destination region by indicating -US, -EU, -AU, -BR, -CN, -IN, -JP, -KR, -SA, -UK, or -UN instead of -XX.

For access points, -Z2 applies to the following countries: Algeria, Egypt, Israel, Morocco, Tunisia, and Vietnam.

